Useful contacts

northern

Northern

Web: www.northernrailway.co.uk Email: enquiries@northernrailway.co.uk Tel: 0800 200 6060 F northern 💟 @northernassist

EXPRESS

Transpennine Express

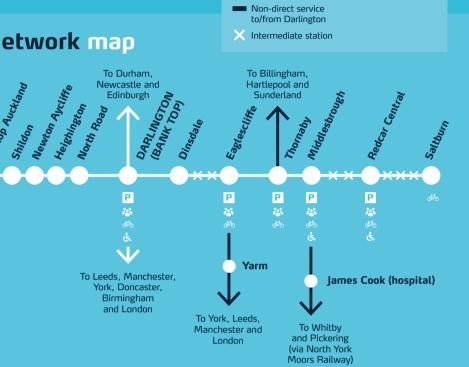
Web: www.tpexpress.co.uk Email: tpecustomer.relations@firstgroup.com Tel: 0345 600 1671 TransPennine Express Trains 🔽 @TPEassist

crosscountry

Ρ

CrossCountry Trains Web: www.crosscountrytrains.co.uk Email: customer.relations@crosscountrytrains.co.uk Tel: 03447 369 123 CrossCountryTrains @@CrossCountryUK

Network map



Virgint

Virgin East Coast

Tel: 03457 225 333

National Rail

Key

P Parking

Tel: 03457 48 49 50

f 💟 @nationalraileng

😤 Staff in attendance

& Disabled assistance

Direct service to/from

b Bicycle parking

available

Darlington

VirginTrainsEastCoast Virgin_TrainsEC

Web: www.nationalrail.co.uk

Web: www.virgineastcoast.com

Email: customers@virgineastcoast.com

The journey times shown are the fastest off-peak

The Bishop Auckland

to Saltburn rail service is operated by Northern.

Train

Darlington **Rediscover Rail**

www.connectteesvalley.com

connect

tees valley



connectteesvalley

connect_tv

Let's journey together



A MOST INGENIOUS TOWN

About Darlington station

Travel from **Darlington to:**

15 Durham mins 20 Thornaby mins

Facilities

- staffed ticket office
- ticket machines
- customer help points
- waiting room
- toilets
- baby changing facilities
- café and shops

station by bus Darlington station is served by a

Getting to Darlington

number of bus routes. Services 2, 3B, 12, 13A/13B and 20 all stop by the station on Parkgate. Services X26 and X27 stop on the other side of the station on Victoria Road via the underpass.

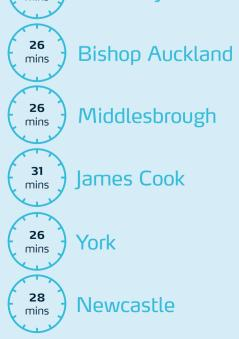
For bus times visit: www. connectteesvalley.com/bus Or add PLUSBUS to your rail season ticket for even cheaper bus travel.

Visit www.plusbus.info/ darlington for details.

The nearest car parks are Park Place East, Park Place West and Park Lane car parks operated by the Council and Garbutt Square car park operated by Virgin East Coast. Various charges apply. Visit www.darlington.gov.uk/ parking for more information.

01325 40 50 40 info@connectteesvalley.com www.connectteesvalley.com connectteesvalley

connect_tv

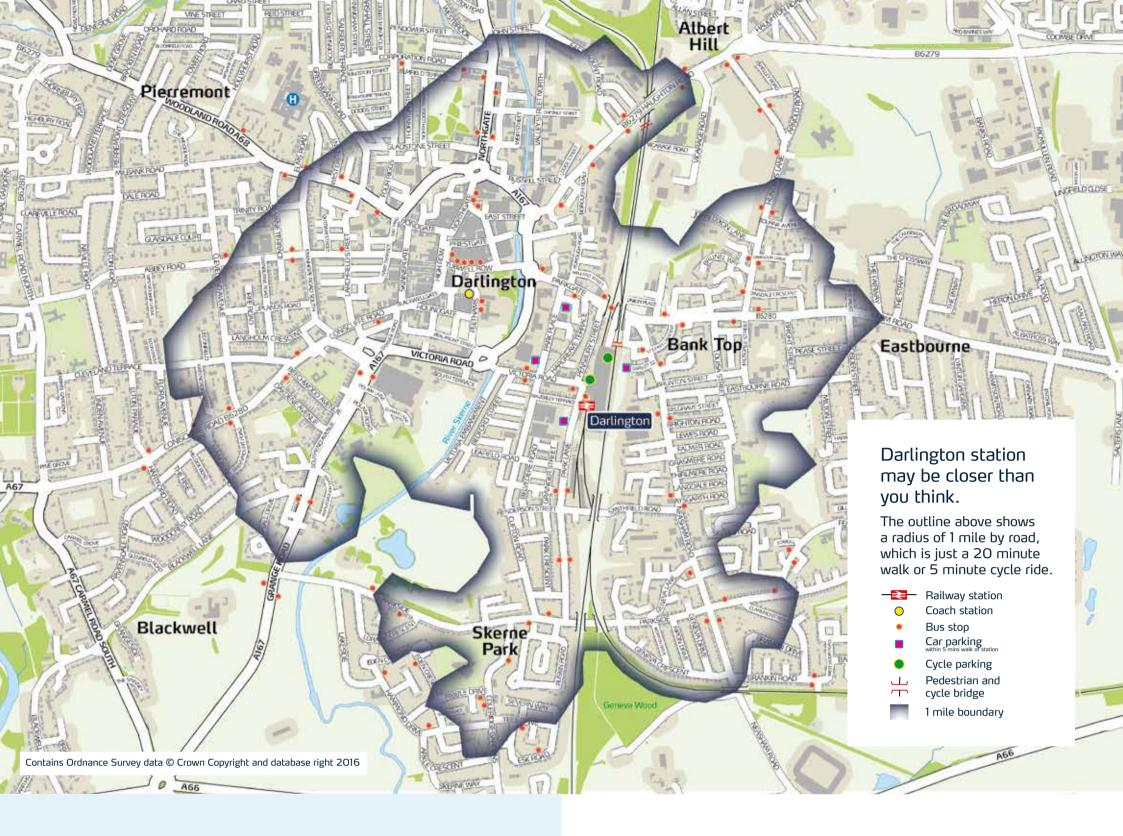


- cash machines
- trolleys
- step-free access
- ramp for train access
- wheelchairs available
- bicycle parking
- taxi rank
- car parking
- audio announcements
- real-time information
- CCTV

The maximum adult single fare in Darlington town is £1.60 and the maximum return is £2.80.

Bus travel is better value with a PLUSBUS add on. Only £3.20 for unlimited travel on all local buses in Darlington.

All timings are approximate.



Buying your train ticket

Depending on how often you travel and the type of ticket you need, there are a number of different ways you can purchase your ticket:

At the ticket office

You can buy the full range of tickets from staffed ticket offices. This includes weekly, monthly and annual season tickets.

At the station

Ticket vending machines sell a range of tickets to popular destinations for immediate use.

From the conductor

If the station has no ticket

or the ticket office is closed, you can buy your ticket from the conductor on the train.

Online

Advance, off-peak and standard anytime single and return tickets can be purchased directly from the train operator's website or various other travel sites.

On vour mobile

Selected tickets can now be bought through mobile ticketing, providing a quick, easy and convenient way to buy your ticket while on the move.

Choosing the right ticket

Sing								
Single		For a one way journey						
Return		For two trips - one outward and one return						
Cheap Day Return		Travel outside peak periods, returning the same day, for cheaper ticket fares						
Weekly		Unlimited travel between two stations for seven days						
Monthly		Unlimited travel between two stations for one calendar month						
Annual		Unlimited travel between two stations for a whole year. Get 12 weeks' free travel when you buy an annual season ticket!						
Two Together Railcard		Discounted rail travel for two named people travelling together						
16-25 Railcard		Discounted travel rates for young people						
Disabled Persons Railcard		Discounted travel rates for eligible disabled people and adult travel companion						
Friends & Family Railcard		Discounted travel rates for families of up to 4 adults and 4 children aged between 5 and 15						
		rannty						
Rail			and 4 ch	nildren ag		en 5 and	15	
Rail	card ior Rai	lcard	and 4 ch Discoun	nildren ag ted travel	ed betwe for any p	en 5 and erson ove	15 er 60 year	s of age
Rail Seni	card ior Rai	lcard	and 4 ch	nildren ag ted travel	ed betwe for any p	en 5 and erson ove	15 er 60 year	
Rail Seni	card for Rai	lcard	and 4 ch Discound	hildren ag ted travel	ed betwee for any p	en 5 and erson ove	15 r 60 year	este trace form
Rail Seni	card for Rai	Lcard Jost Type Bishop E4.50	and 4 ch Discound Auckard Thome E4.80	nildren ag ted travel n ⁰⁴ n ^{vidde} £5.40	ed betwee for any p Brough yanes £6.80	en 5 and erson ove o ⁰¹ O ^{uft®} £7.50	15 r 60 year n _N e ^{nt} £6.40	s of age
Rail	card for Rai	Lcard Bishop E4.50 E5.00	and 4 ch Discound Ruckand Thome £4.80 £5.30	nildren ag ted travel o ^N n ^{ildle} £5.40 £6.00	ed betwee for any p should yanes £6.80 £7.50	en 5 and erson ove co ^{ot} D ^{ufte} £7.50 £10.30	15 r 60 year N N ^{ent} £6.40 £13.00	E9.40

machine or ticket office,

It is a legal requirement to have a valid ticket or pass.

Travel more, pay less

The more frequently you use the train the more money you can save. For example, if you make the same journey more than three or four times a week, you could find that a weekly ticket saves you up to 20% when compared with the cost of buying a daily ticket. This equates to one free journey a week!

For more information on fares, please see the fare table to the right.

You will find prices for an adult single, return, weekly and cheap day return tickets from Darlington station to other select stations along the Bishop Auckland to Saltburn line.

🕻 connectteesvalley 🔰 connect_tv

01325 40 50 40 info@connectteesvalley.com

S=Single (peak) R=Return (peak) CDR=Cheap Day Return W=Weekly M=Monthly

Information contained within this leaflet is correct at time of print (Feb 2017). Fares and peak periods vary. Cheaper fares may be available on some services for advance tickets. Check operators' websites for details.

www.connectteesvalley.com